The Commercial and Federal Litigation Section of the New York State Bar Association

Report on Virtual Procedure Questionnaire

Prepared by the Committee on Federal Procedure:

Stephen T. Roberts, Co-Chair* Stephen J. Ginsberg, Co-Chair*

Peter Hein Amy Agnew Gregory K. Arenson* Michael Hensley Scott Barbour Stuart Kahan Robert Bartkus Armin Kaiser Loenard Benoich Patrick Klingman Mark Berman Thomas P. Kurland* Lauren Bernstein* Jason Lowe Bradley R. Bobroff* Ronald Minkoff William Brennan Wesley M. Mullen* Seth Buchman* James O'Shea Andre Castybert John Peter Coll Matthew Coogan* Sharon Porciello Ashley Czechowski Sharon Porviello Megan Dorritie Shiloh A. Rainwater* Samantha Ettari Michael Rakower Michael Fox Shawn Ricardo Danielle B. Gatto* Jorge Rodriguez* Robert Glanville Joshua Roy **Doreen Simmons** Jeffrey Harradine Alan Harvey Nelson Timken

*Denotes Principal Authors of Report

I. Introduction

It has been over three years since courts throughout the country were abruptly thrust into conducting virtual proceedings as a result of COVID-19. In that time, practices and procedures that were once considered anathema to the orderly functioning of the courts have become familiar to practitioners of all stripes. Indeed, many lawyers strain to recall the "before times" when conducting a client meeting—let alone a deposition or hearing—via a shiny black rectangle would have seemed the stuff of science fiction. Yet today it is far more common than using a courthouse payphone (if one can even be found). There can be no serious doubt that this technology is here to stay. But do lawyers actually like it?

Seeking to answer this question, the Federal Procedure Committee of the NYSBA Commercial and Federal Litigation Section sent an online survey to all NYSBA members. The survey was open from June 1, 2022 to December 16, 2022, and over that time the Committee received over 170 responses from judges (approximately 21) and lawyers (approximately 158).

Though the Committee's data collection and analysis methods can hardly be said to be scientific (for example, the survey was entirely voluntary and no efforts were made to obtain a representative sample—respondents were overwhelmingly commercial litigators concentrated in Albany, New York City, and Nassau County, and anyone without access to email and a web browser was entirely cut out¹), the results the Committee received, which are discussed in detail in the following sections, make it clear that many types of virtual proceedings are popular and likely here to stay.

In particular, virtual depositions and status conferences appeared to be widely popular—over 75% of respondents favored both remaining an option in a post-pandemic world. The biggest reason? Efficiency. Overwhelmingly, practitioners responded that having a virtual option for these more quotidian aspects of lawyering frees up their time and allows them to deliver better client service at a lower cost.

That said, the results were not nearly as favorable for virtual hearings or trials. Few respondents reported much experience with these types of virtual proceedings, and many expressed skepticism about their practicality and effectiveness, particularly when it comes to having the ability to confront a witness face-to-face or to present a large number of exhibits.

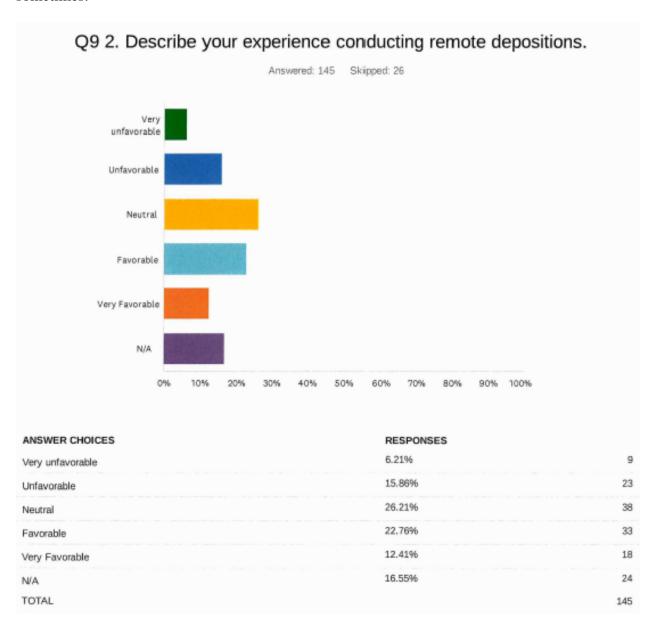
Ultimately, the key takeaway from our survey appears to be that commercial lawyers in New York have fully embraced virtual proceedings as a new, useful, and cost-effective tool which in many cases may be more suitable than traditional in-person proceedings, but no one wants the option to conduct in-person proceedings to be off the table in any case that demands them.

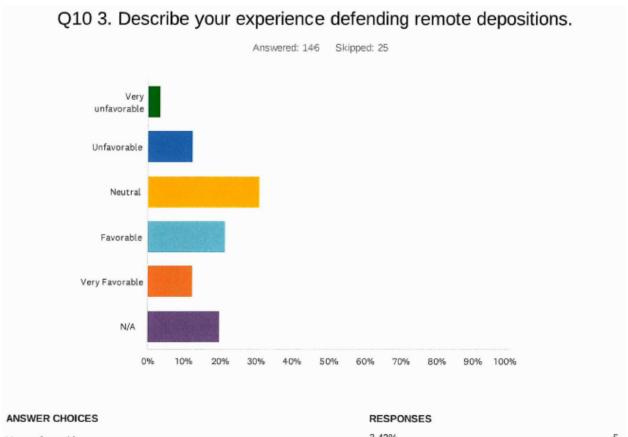
II. Virtual Depositions

A majority of the attorneys who participated in the survey have conducted between 0-10 virtual depositions since February 1, 2020. According to the results, approximately half of the attorneys described their experiences with conducting, defending, or attending virtual depositions

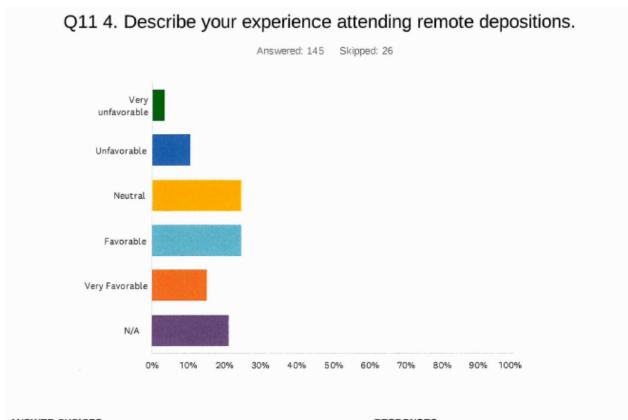
¹ Of course, at this point in the pandemic, anyone without access to an email and a web browser is probably no longer practicing law . . . even if they themselves do not yet realize it.

as neutral or favorable. This included their experience with the use of technology, stenographers, and the costs associated with conducting a virtual deposition. However, with respect to the utilization of exhibits and whether virtual depositions are more efficient than in person depositions, the results varied, and there was no majority opinion. When asked whether virtual depositions should continue assuming COVID-19 remains sufficiently receded for in-person depositions, approximately 40% of the participants responded with the quintessential lawyer response – sometimes.

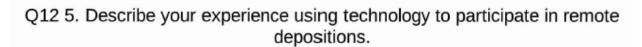


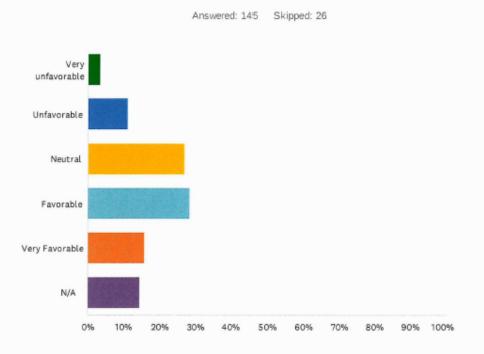


ANSWER CHOICES	RESPONSES	
Very unfavorable	3.42%	5
Unfavorable	12.33%	18
Neutral	30.82%	45
Favorable	21.23%	31
Very Favorable	12.33%	18
N/A	19.86%	29
TOTAL		146

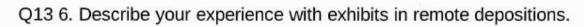


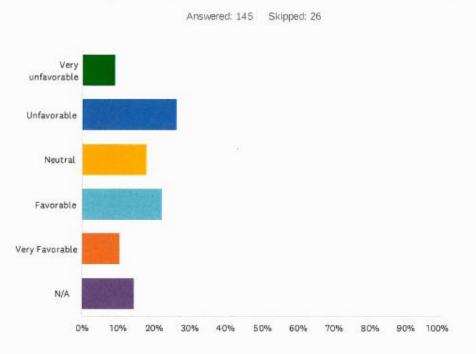
ANSWER CHOICES	RESPONSES	
Very unfavorable	3.45%	5
Unfavorable	10.34%	15
Neutral	24.83%	36
Favorable	24.83%	36
Very Favorable	15.17%	22
N/A	21.38%	31
TOTAL		145



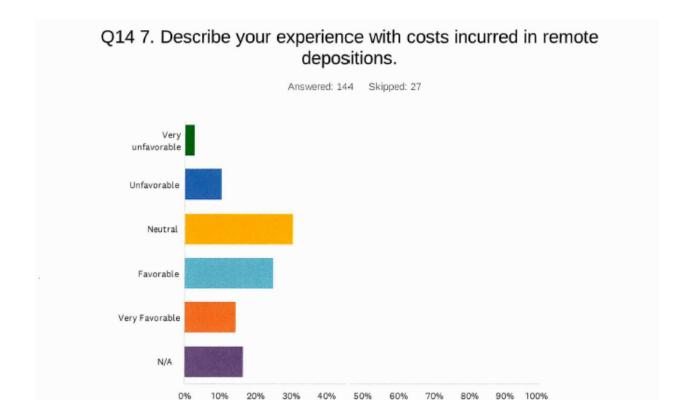


ANSWER CHOICES	RESPONSES	
Very unfavorable	3.45%	5
Unfavorable	11.03%	16
Neutral	26.90%	39
Favorable	28.28%	41
Very Favorable	15.86%	23
N/A	14.48%	21
TOTAL		145

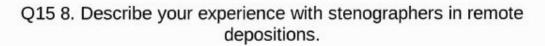




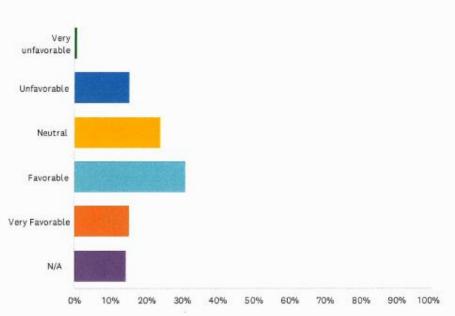
ANSWER CHOICES	RESPONSES	
Very unfavorable	8.97%	13
Unfavorable	26.21%	38
Neutral	17.93%	26
Favorable	22.07%	32
Very Favorable	10.34%	15
N/A	14.48%	21
TOTAL		145



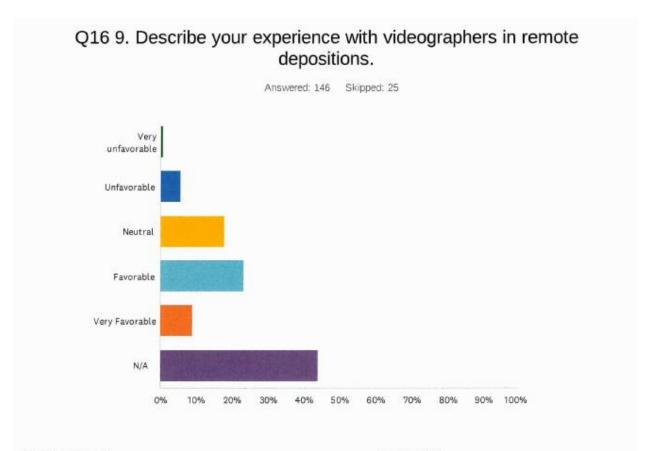
ANSWER CHOICES	RESPONSES	
Very unfavorable	2.78%	4
Unfavorable	10.42%	15
Neutral	30.56%	44
Favorable	25.00%	36
Very Favorable	14.58%	21
N/A	16.67%	24
TOTAL		144



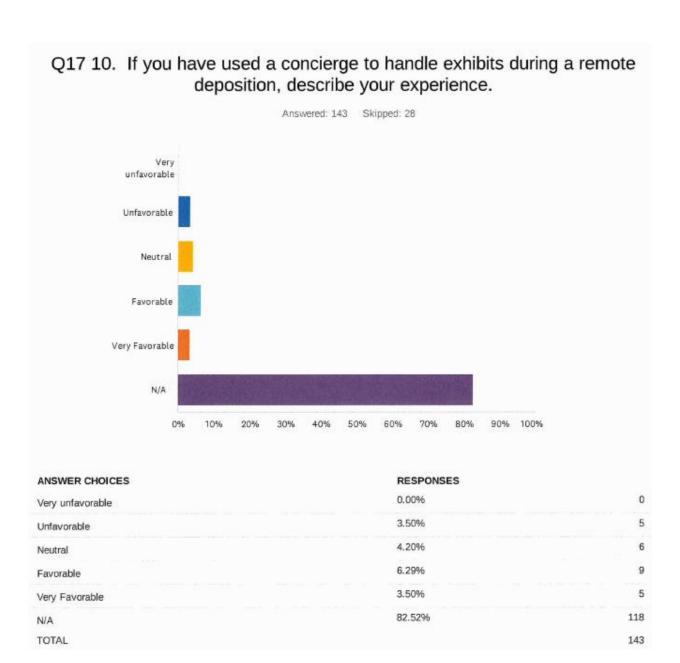


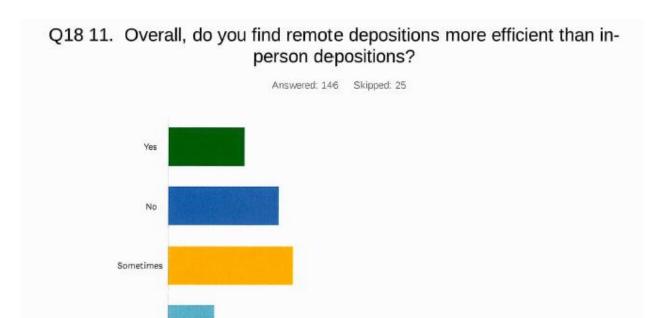


ANSWER CHOICES	RESPONSES	
Very unfavorable	0.68%	1
Unfavorable	15.07%	22
Neutral	23.97%	35
Favorable	30.82%	45
Very Favorable	15.07%	22
N/A	14.38%	21
TOTAL		146



ANSWER CHOICES	RESPONSES	
Very unfavorable	0.68%	1
Unfavorable	5.48%	8
Neutral	17.81%	26
Favorable	23.29%	34
Very Favorable	8.90%	13
N/A	43.84%	64
TOTAL		146





ANSWER CHOICES	RESPONSES	
Yes	21.23%	31
No	30.82%	45
Sometimes	34.93%	51
No Opinion		19
TOTAL		146

No Opinion

0%

10%

20%

30%

40%

50%

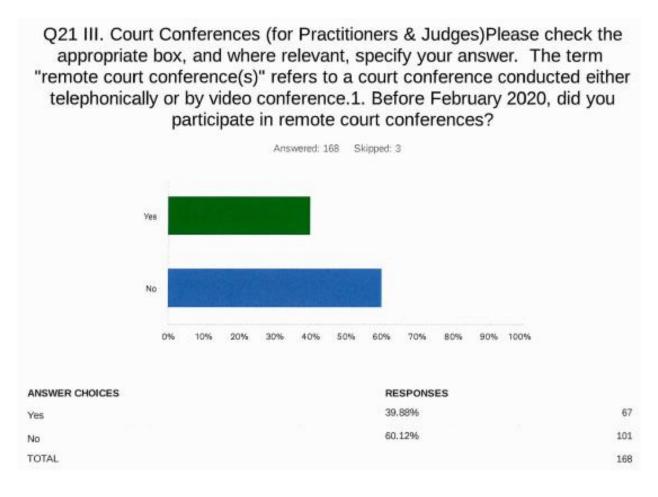
60%

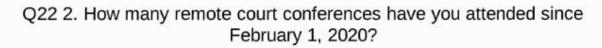
80% 90% 100%

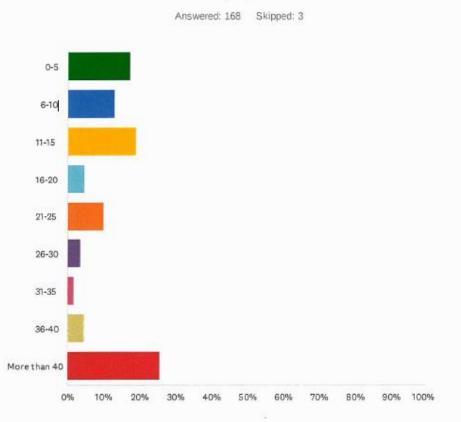
Q19 12. Assuming COVID-19 remains sufficiently receded for in-person depositions, would you wish to continue to conduct remote depositions if allowed? Answered: 147 Skipped: 24 Yes No Sometimes No Opinion 0% 10% 30% 40% 60% 70% 80% 90% 100% ANSWER CHOICES RESPONSES 36.05% 53 Yes 16.33% 24 No 43.54% 64 Sometimes 4.08% 6 No Opinion TOTAL 147

III. Virtual Conferences

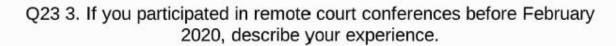
While a majority of respondents had not participated in virtual court conferences before the onset of the pandemic, most have participated in numerous such conferences since. Their experience with the format has been overwhelmingly favorable or very favorable, including with respect to use of technology and the associated monetary costs. Practitioners largely rated their interactions with opposing counsel and judges in virtual conferences favorably as compared to inperson conferences, though judges mostly expressed no view on the matter. Notably, nearly 70% of respondents found virtual conferences both more effective and more efficient than in-person conferences, with the same percentage expressing an interest in continuing in a virtual format even after the pandemic ended.

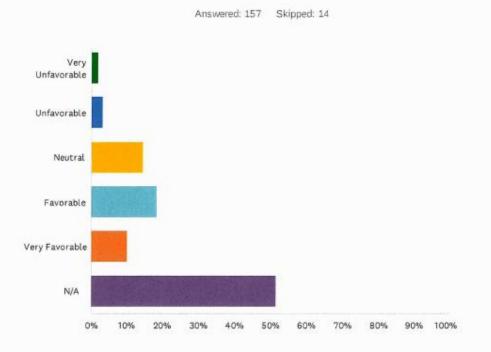






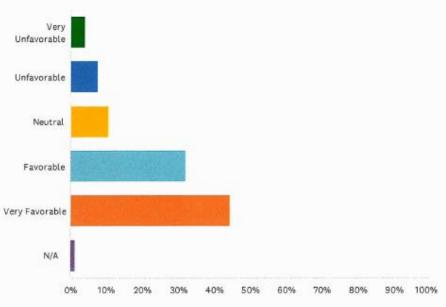
ANSWER CHOICES	RESPONSES	
0-5	17.26%	29
6-10	13.10%	22
11-15	19.05%	32
16-20	4.76%	8
21-25	10.12%	17
26-30	3.57%	6
31-35	1.79%	3
36-40	4.76%	8
More than 40	25.60%	43
TOTAL		168



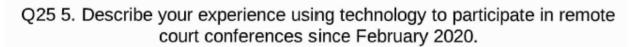


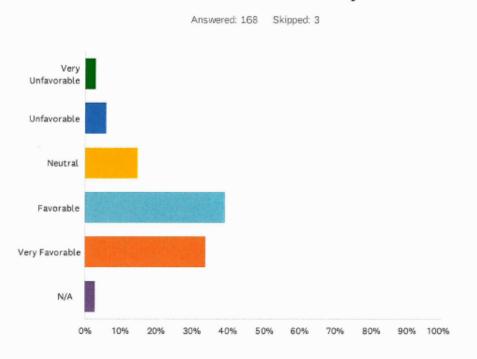
ANSWER CHOICES	RESPONSES	
Very Unfavorable	1.91%	3
Unfavorable	3.18%	5
Neutral	14.65%	23
Favorable	18.47%	29
Very Favorable	10.19%	16
N/A	51.59%	81
TOTAL		157



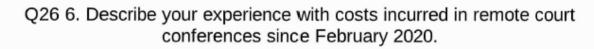


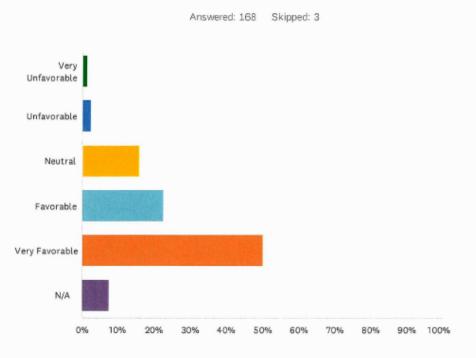
ANSWER CHOICES	RESPONSES	
Very Unfavorable	4.14%	7
Unfavorable	7.69%	13
Neutral	10.65%	18
Favorable	31.95%	54
Very Favorable	44.38%	75
N/A	1.18%	2
TOTAL		169



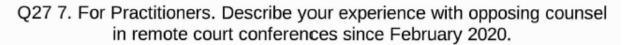


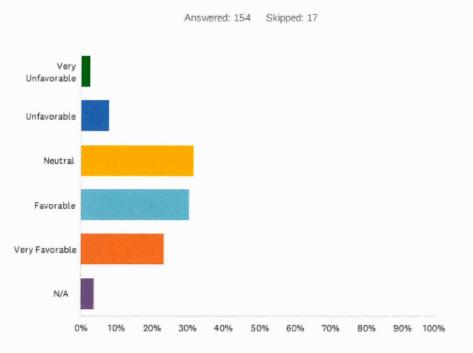
ANSWER CHOICES	RESPONSES	
Very Unfavorable	2.98%	5
Unfavorable	5.95%	10
Neutral	14.88%	25
Favorable	39.29%	66
Very Favorable	33.93%	57
N/A	2.98%	5
TOTAL		168



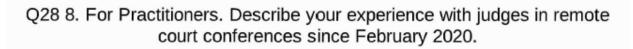


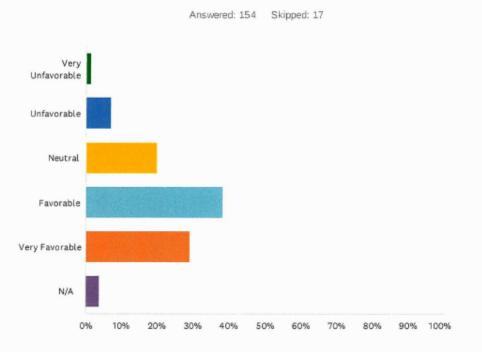
ANSWER CHOICES	RESPONSES	
Very Unfavorable	1.19%	2
Unfavorable	2.38%	4
Neutral	16.07%	27
Favorable	22.62%	38
Very Favorable	50.00%	84
N/A	7.74%	13
TOTAL		168





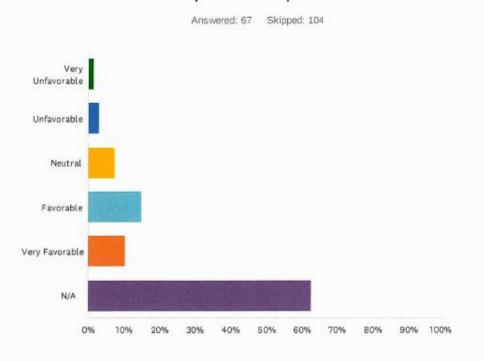
ANSWER CHOICES	RESPONSES	
Very Unfavorable	2,60%	4
Unfavorable	7.79%	12
Neutral	31.82%	49
Favorable	30.52%	47
Very Favorable	23.38%	36
N/A	3.90%	6
TOTAL		154



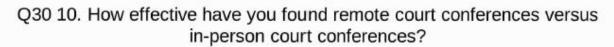


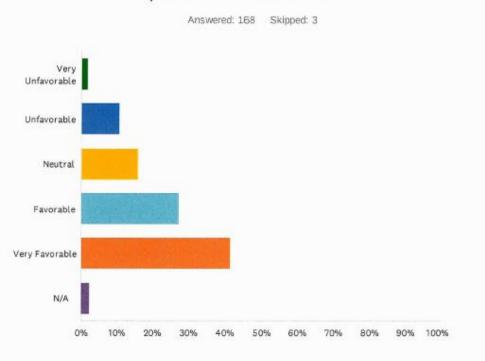
ANSWER CHOICES	RESPONSES	
Very Unfavorable	1.30%	2
Unfavorable	7.14%	11
Neutral	20.13%	31
Favorable	38.31%	59
Very Favorable	29.22%	45
N/A	3.90%	6
TOTAL		154

Q29 9. For Judges. Describe your experience with counsel in remote court conferences compared to in-person conferences.

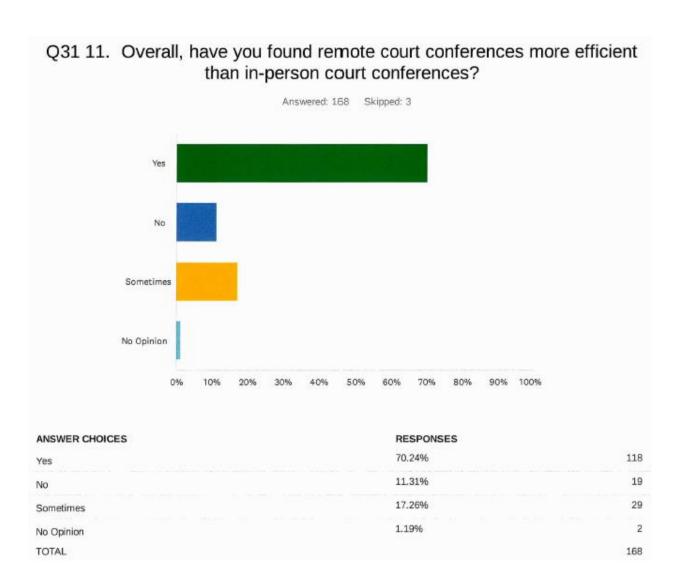


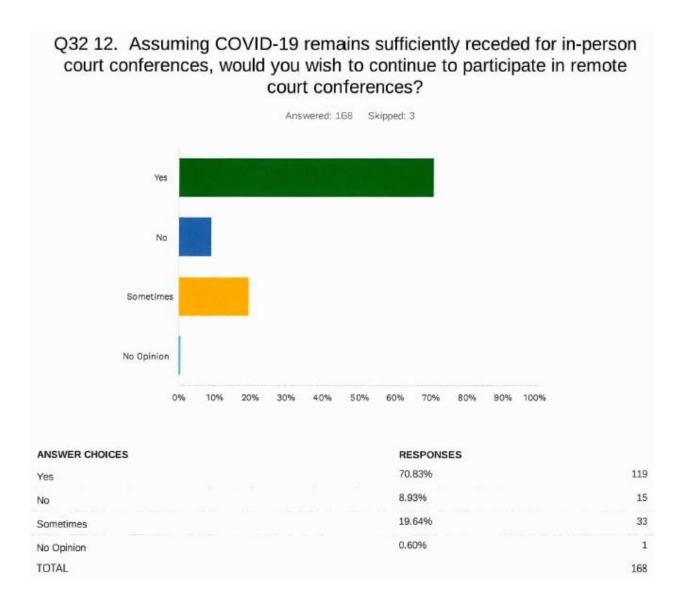
ANSWER CHOICES	RESPONSES	
Very Unfavorable	1.49%	1
Unfavorable	2.99%	2
Neutral	7.46%	5
Favorable	14.93%	10
Very Favorable	10.45%	7
N/A	62.69%	42
TOTAL		67





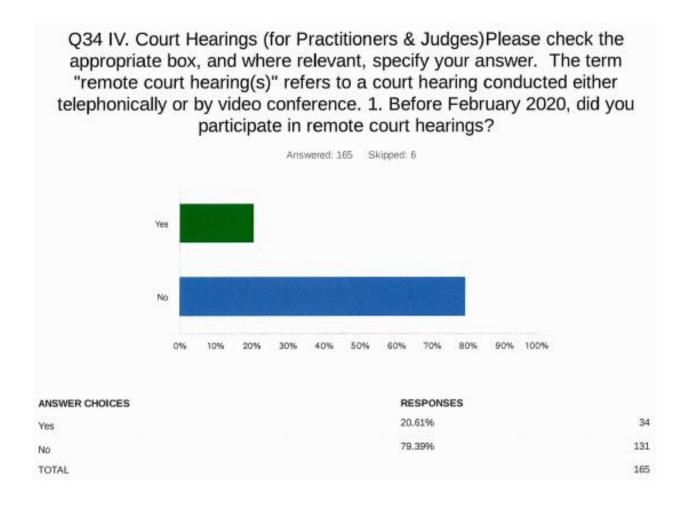
ANSWER CHOICES	RESPONSES	
Very Unfavorable	1.79%	3
Unfavorable	10.71%	18
Neutral	16.07%	27
Favorable	27.38%	46
Very Favorable	41.67%	70
N/A	2.38%	4
TOTAL		168

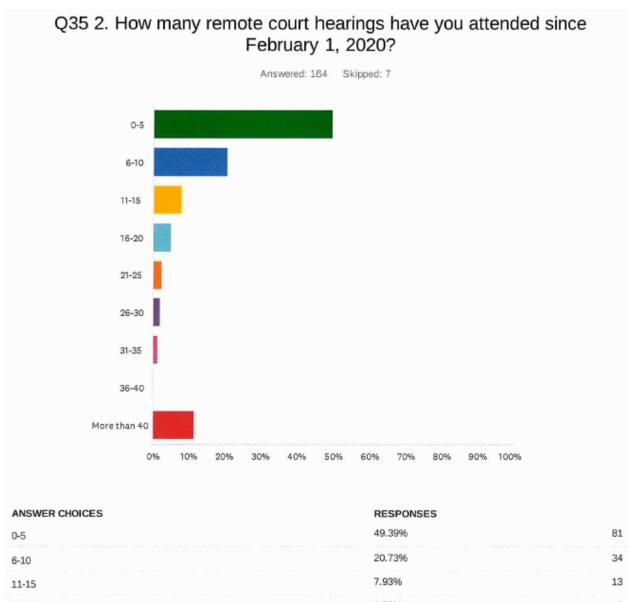




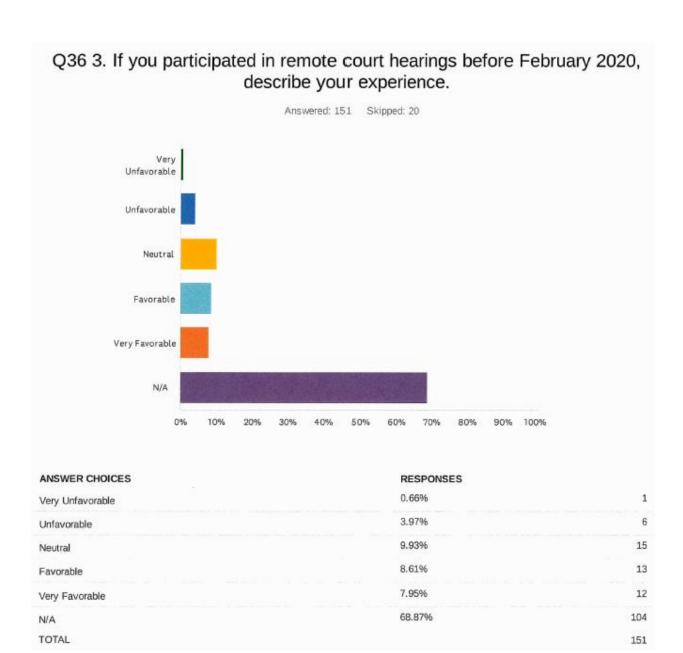
IV. Virtual Hearings

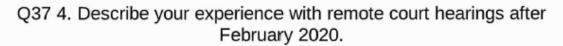
According to the survey, before COVID-19, hearings were primarily conducted in person and infrequently conducted virtually. Since COVID-19 began, almost all attorneys who answered the survey said that they have participated in at least one virtual hearing and approximately 50% of attorneys surveyed said they have participated in more than six virtual hearings. Most of the attorneys who answered the survey said that their experience using technology was favorable (including using exhibits, eliciting testimony from witnesses and using a court reporter) and cost effective. Most of the judges who answered the survey described their experience as favorable and effective (as compared to in-person hearings). Lastly, the majority of attorneys who answered the survey said that they believe virtual hearings would and should continue after COVID-19 sufficiently receded for in-person court hearings to return unabated.

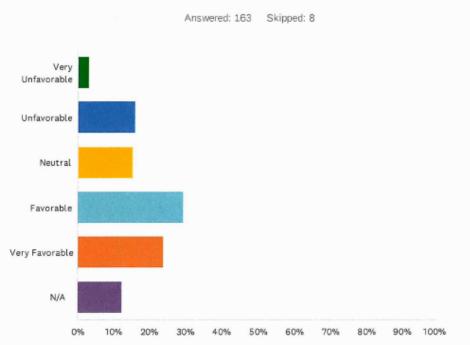




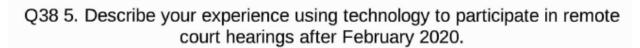
ALLOWER GROUDE	11231 311323	
0-5	49.39%	81
6-10	20.73%	34
11-15	7.93%	13
16-20	4.88%	8
21-25	2.44%	4
26-30	1.83%	3
31-35	1.22%	2
36-40	0.00%	0
More than 40	11.59%	19
TOTAL		164

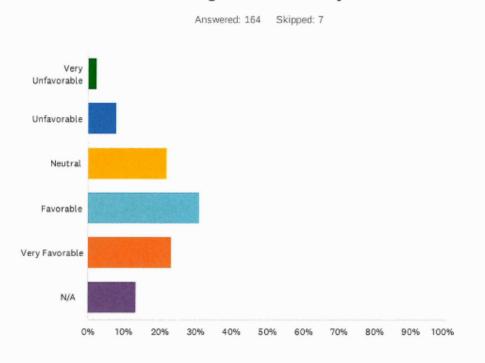




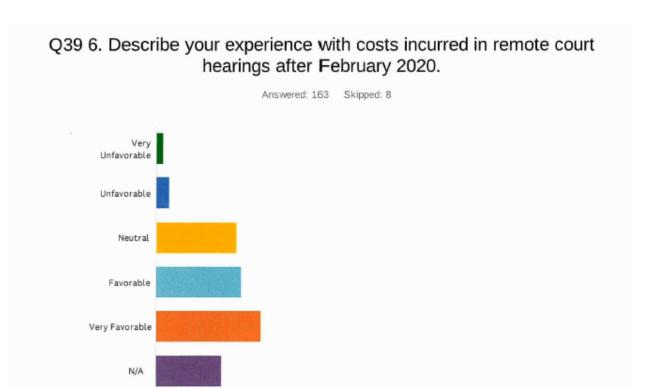


ANSWER CHOICES	RESPONSES	
Very Unfavorable	3.07%	5
Unfavorable	15.95%	26
Neutral	15.34%	25
Favorable	29.45%	48
Very Favorable	23.93%	39
N/A	12.27%	20
TOTAL		163





ANSWER CHOICES	RESPONSES	
Very Unfavorable	2.44%	4
Unfavorable	7.93%	13
Neutral	21.95%	36
Favorable	31.10%	51
Very Favorable	23.17%	38
N/A	13.41%	22
TOTAL		164



ANSWER CHOICES	RESPONSES	
Very Unfavorable	1.84%	3
Unfavorable	3.68%	6
Neutral	22.70%	37
Favorable	23.93%	39
Very Favorable	29.45%	48
N/A	18.40%	30
TOTAL		163

10%

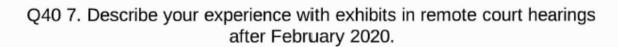
20%

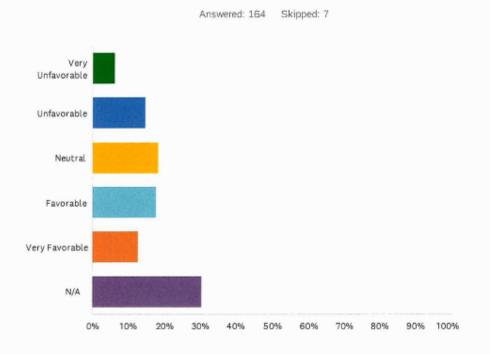
30%

40%

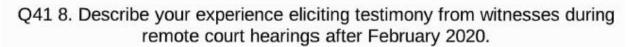
50% 60% 70%

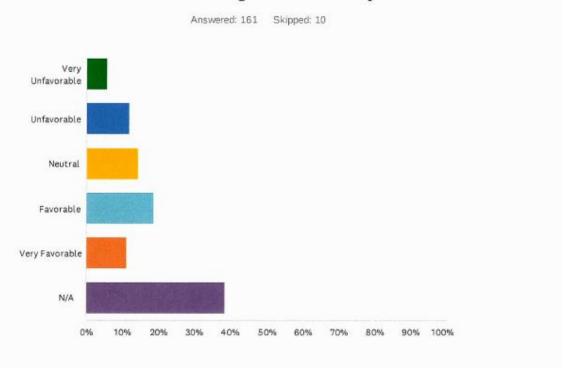
80% 90% 100%



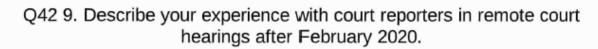


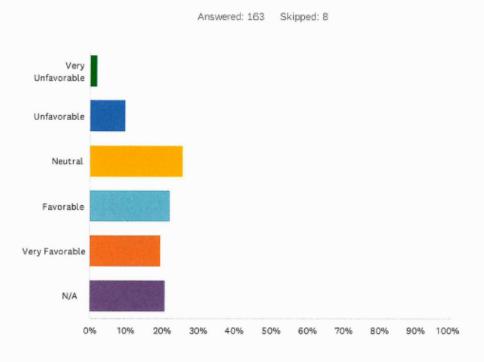
ANSWER CHOICES	RESPONSES	
Very Unfavorable	6.10%	10
Unfavorable	14.63%	24
Neutral	18.29%	30
Favorable	17.68%	29
Very Favorable	12.80%	21
N/A	30.49%	50
TOTAL		164



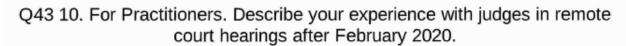


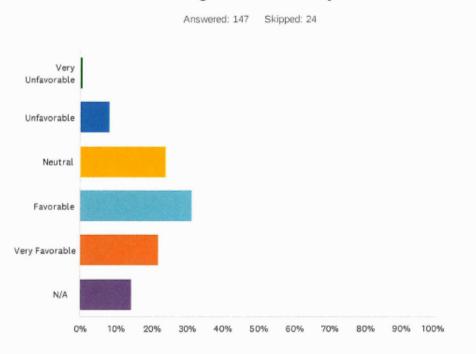
ANSWER CHOICES	RESPONSES	
Very Unfavorable	5.59%	9
Unfavorable	11.80%	19
Neutral	14.29%	23
Favorable	18.63%	30
Very Favorable	11.18%	18
N/A	38.51%	62
TOTAL		161



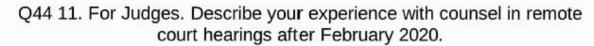


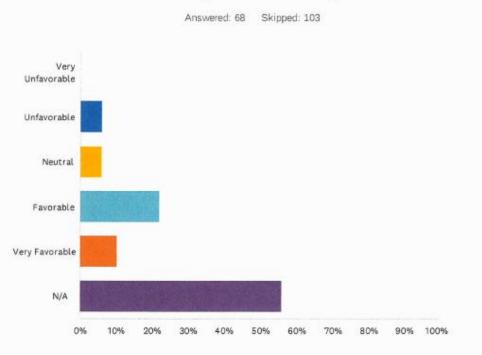
ANSWER CHOICES	RESPONSES	
Very Unfavorable	1.84%	3
Unfavorable	9.82%	16
Neutral	25.77%	42
Favorable	22.09%	36
Very Favorable	19.63%	32
N/A	20.86%	34
TOTAL		163



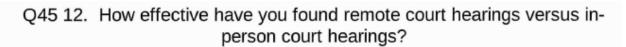


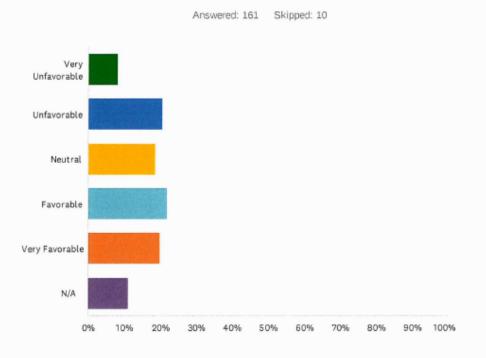
ANSWER CHOICES	RESPONSES	
Very Unfavorable	0.68%	1
Unfavorable	8.16%	12
Neutral	23.81%	35
Favorable	31.29%	46
Very Favorable	21.77%	32
N/A	14.29%	21
TOTAL		147



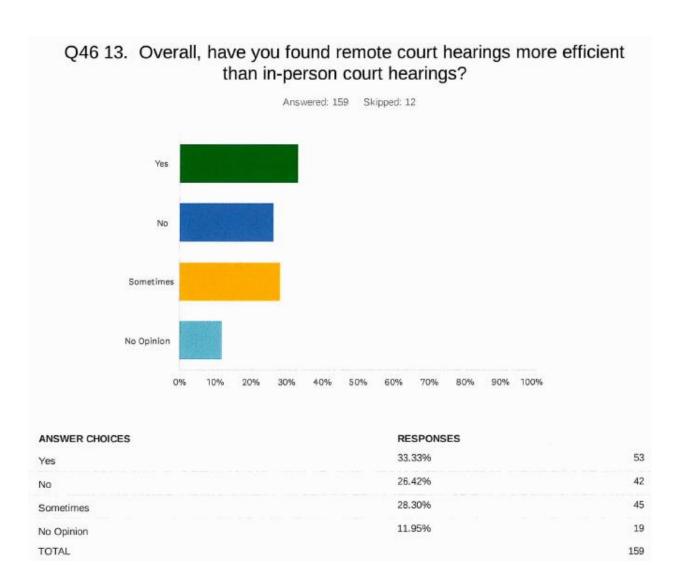


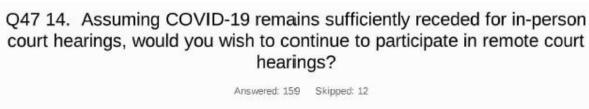
ANSWER CHOICES	RESPONSES	
Very Unfavorable	0.00%	0
Unfavorable	5.88%	4
Neutral	5.88%	4
Favorable	22.06%	15
Very Favorable	10.29%	7
N/A	55.88%	38
TOTAL		68

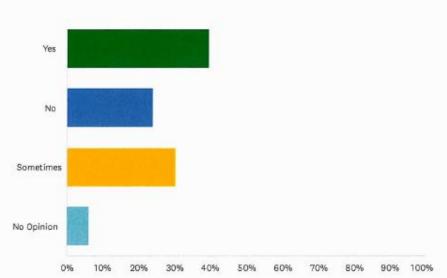




ANSWER CHOICES	RESPONSES	
Very Unfavorable	8.07%	13
Unfavorable	20.50%	33
Neutral	18.63%	30
Favorable	21.74%	35
Very Favorable	19.88%	32
N/A	11.18%	18
TOTAL		161



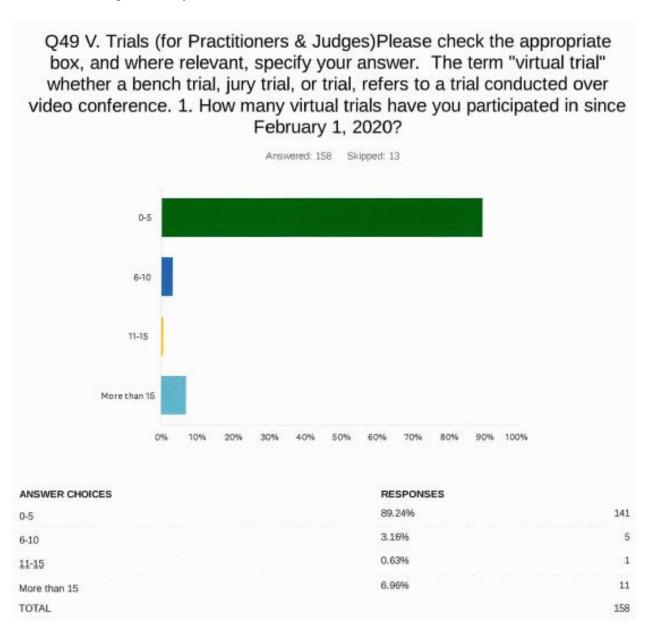




ANSWER CHOICES	RESPONSES	
Yes	39.62%	63
No	23.90%	38
Sometimes	30.19%	48
No Opinion		10
TOTAL		159

V. Virtual Trials

Despite there being significant input from the participants on the various other virtual procedures that have been utilized since the onset of COVID-19, unfortunately, few participants have been involved in virtual trials. Indeed, nearly 94% of the participants had no experience with virtual trials (either as a practitioner or as a judge) and, thus, had no opinion on, *inter alia*, use of exhibits, eliciting testimony, or costs.



Q60 12. Assuming COVID-19 remains sufficiently receded for in-person bench trials, would you wish to continue to participate in virtual bench trials if allowed?

Answered: 155 Skipped: 16

Yes

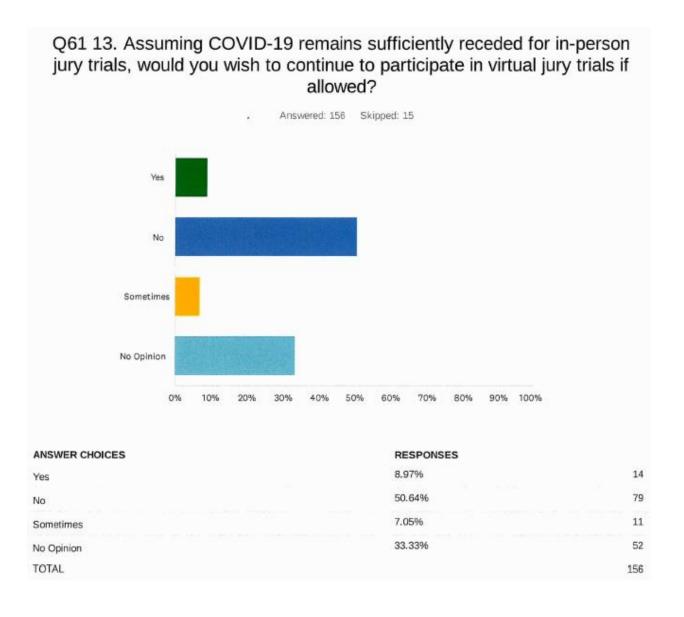
No Opinion

OW 10% 20% 30% 40% 50% 60% 70% 80% 90% 100%

ANSWER CHOICES

RESPONSES

ANSWER CHOICES	RESPONSES	
Yes	16.77%	26
No	32.26%	50
Sometimes	24.52%	38
No Opinion	26.45%	41
TOTAL		155



VI. Conclusion

As can be seen from the results of the survey, commercial lawyers in New York recognize that virtual proceedings are a useful tool that can be helpful in certain cases to lower costs and increase efficiency. With that being said, the concept that virtual proceedings will "take over" and in-person proceedings will dissipate completely, is not a concept that individuals who participated in the survey would support. As the COVID-19 pandemic moves into our past, it will be interesting to see how frequently virtual proceedings are used in the future.